

## **Investor Update**

2<sup>nd</sup> Quarter 2021

(Unaudited)

August 6, 2021

### Disclaimer

This presentation contains forward-looking information and forward-looking statements, as defined under applicable securities laws, (hereinafter collectively referred to as "forward-looking statements") that involve a number of risks and uncertainties. Forward-looking statements include all statements that are predictive in nature or depend on future events or conditions. Forward-looking statements are typically identified by the words "believes," "expects," "anticipates," "estimates," "intends," "plans" or similar expressions. Statements regarding the operations, business, financial condition, priorities, ongoing objectives, strategies and outlook of the Company, other than statements of historical fact, are forward-looking statements. Specifically, this presentation contains forward-looking statements regarding the anticipated sales, income and profitability of the Company's segments; the Company's capital spending levels and planned capital expenditures in 2021; the adequacy of the Company's financial liquidity including the availability of sufficient cash from operations and available credit capacity to fund the Company's future financial obligations for the next few years; the Company's effective tax rate; the Company's ongoing business strategy; the Company's planned restructuring expenditures; the Company's expectations regarding general business and economic conditions; the impact of the COVID-19 ("CV19") global pandemic on the Company's overall operations, customers, strategy and financial results and on the respective Segments of the Company, including in respect of the third quarter of 2021 and beyond; and the ability of management to align cost structures with changing demand levels and improve profitability.

Forward-looking statements are not guarantees of future performance. They involve known and unknown risks and uncertainties relating to future events and conditions including, but not limited to, the continuing adverse impact of the CV19 pandemic on the Company, its employees, customers, suppliers, the global economy and financial markets; the impact of competition; consumer confidence and spending preferences; general economic and geopolitical conditions; currency exchange rates; interest rates and credit availability; technological changes; changes in government regulations; risks associated with operating and product hazards; and the Company's ability to attract and retain gualified employees. Do not unduly rely on forward-looking statements as the Company's actual results could differ materially from those anticipated in these forward-looking statements. Forward-looking statements are also based on a number of assumptions, which may prove to be incorrect, including, but not limited to, assumptions about the following: consumer spending; customer demand for the Company's products; market growth in specific sectors and entering into new markets; the Company's ability to provide a wide range of products to multinational customers on a global basis; the benefits of the Company's focused strategies and operational approach; the achievement of the Company's plans for improved efficiency and lower costs, including stable aluminum and resin costs; the Company's expectation that relaxation of government CV19-related restrictions and modest impact from CV19 variants will results in improved economic activity and improved results for the Company; the Company's expectation it can effectively manage inflationary cost pressure and improve financial results; that trends for the CCL and Checkpoint Segments will persist through the second half of 2021; the Company's expectation that Checkpoint's progress will continue at a more modest pace; the Company's expectation that CCL Design will have a strong second half of 2021; the Company's expectation that Food & Beverage and HPC will have solid results; the Company's expectation that CCL Secure faces an extremely elevated Q3 hurdle; the Company's expectation that matching results for the second half of 2020 in the second half of 2021 will be challenging; the ability of the Company to participate in certain government assistance programs; the Company's expectation that the Avery Segment's direct-to-consumer event and name badging operations will remain materially impacted due to the CV19 pandemic; the Company's expectation that Avery's "Kids' labels" and "WePrint" will remain solid; the Company's expectation that Avery's PMG and OPG product groups in North America will improve as bricks-and-mortar retail reopens and onsite office-employee density increases; the Company's expectation that Avery's orders internationally will remain steady; the Company's expectation that logistic issues may affect Avery's replenishment sales; the Company's expectation that Avery will improve over the first half 2020; and the Company's expectation that the Innovia Segment will effectively manage input cost volatility, enhance productivity and successfully establish its new "Ecofloat" shrink film line. Should one or more risks come to fruition or should any assumption prove incorrect, then actual results could vary materially from those expressed or implied in the forward-looking statements. Further details on key risks can be found throughout this presentation and particularly in Section 4: "Risks and Uncertainties" of the 2020 Annual MD&A.

Except as otherwise indicated, forward-looking statements do not take into account the effect that transactions or non-recurring or other special items announced or occurring after the statements are made may have on the Company's business. Such statements do not, unless otherwise specified by the Company, reflect the impact of dispositions, sales of assets, monetizations, mergers, acquisitions, other business combinations or transactions, asset write-downs or other charges announced or occurring after forward-looking statements are made. The financial impact of these transactions and non-recurring and other special items can be complex and depends on the facts particular to each of them and therefore cannot be described in a meaningful way in advance of knowing specific facts.

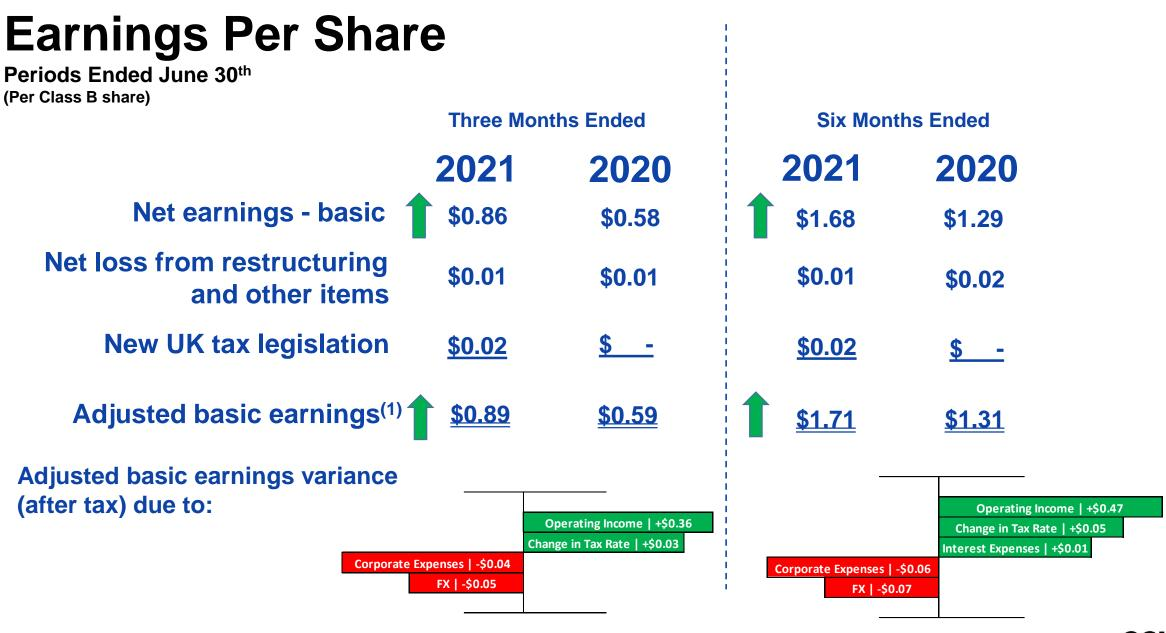
The forward-looking statements are provided as of the date of this presentation and the Company does not assume any obligation to update or revise the forward-looking statements to reflect new events or circumstances, except as required by law.

Additional information relating to the Company, including the Company's Annual Information Form, is available on SEDAR at <u>www.sedar.com</u> or on the Company's website <u>www.cclind.com</u>.



<b>Summary</b> Periods Ended June 30 <sup>th</sup> (millions of CDN \$)	Three Months Ended			Six Months Ended		
	2021	2020	Change (ex. FX)	2021	2020	Change (ex. FX)
Sales	\$1,406.3	\$1,221.9	+22%	\$2,755.8	\$2,518.3	+14%
<b>Operating Income</b> <sup>(1)</sup>	\$ 235.5	\$ 163.6	+51%	\$ 458.6	\$ 363.9	+31%
Net Finance Costs	\$ (14.1)	\$ (15.9)		\$ (28.8)	\$ (33.0)	Ī
Corporate Expenses	\$ (16.2)	\$ (7.4)		\$ (32.1)	\$ (18.0)	
Net Earnings	\$ 153.0	\$ 103.9	+55%	\$ 300.8	\$ 230.5	+36%
EBITDA <sup>(1)</sup>	\$ 302.5	\$ 243.0	+31%	\$ 596.4	\$ 518.2	+20%
Effective Tax Rate	25.5%	25.1%	_	24.9%	26.0%	





### **Free Cash Flow From Operations**<sup>(2)</sup>

Periods Ended Jun 30<sup>th</sup> (millions of CDN \$)

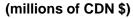


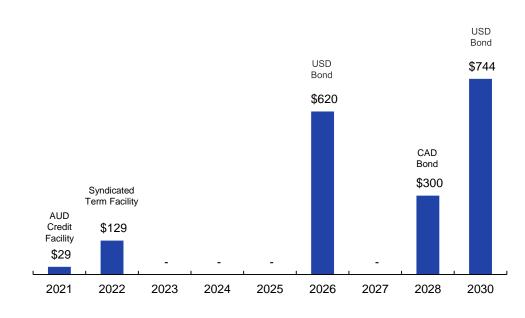


## **Cash & Debt Summary**

(millions of CDN \$)	June 2021		December 2020	
Bonds (US\$600.0MM, US\$500.0MM, C\$300.0MM)	\$	1,663.8	\$	1,699.8
Syndicated term facility (US\$104.0MM)		128.9		204.9
Credit facility (AUD31.6MM)		29.4		50.2
Lease liabilities		145.7		153.4
Debt - all other, net of issuance costs		(12.2)		(13.7)
Total debt	\$	1,955.6	\$	2,094.6
Less: Cash and cash equivalents		(693.3)		(703.7)
Net debt	\$	1,262.3	\$	1,390.9







CC

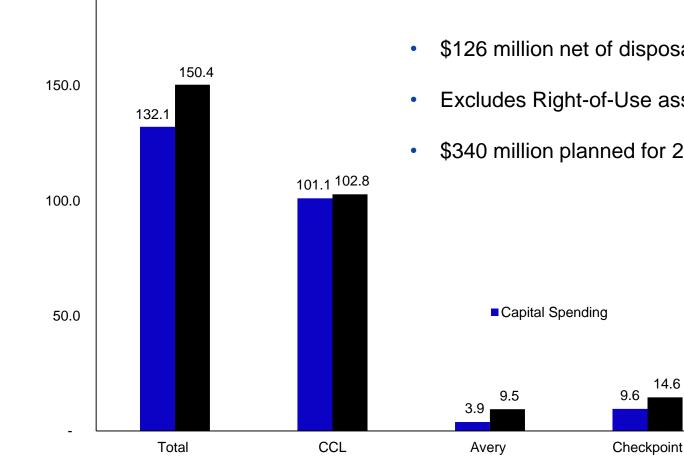
- Leverage ratio<sup>(1)</sup> of 1.05x EBITDA
- Available capacity within the syndicated revolving facility is US\$1.2 billion

• <u>Strong liquidity position</u>

# **Capital Spending**

Six Months Ended June 30<sup>th</sup> 2021 (millions of CDN \$)

Page 7



- \$126 million net of disposals
- Excludes Right-of-Use asset additions and depreciation (IFRS 16 Leases)

Depreciation & Amortization

17.5

Innovia

23.0

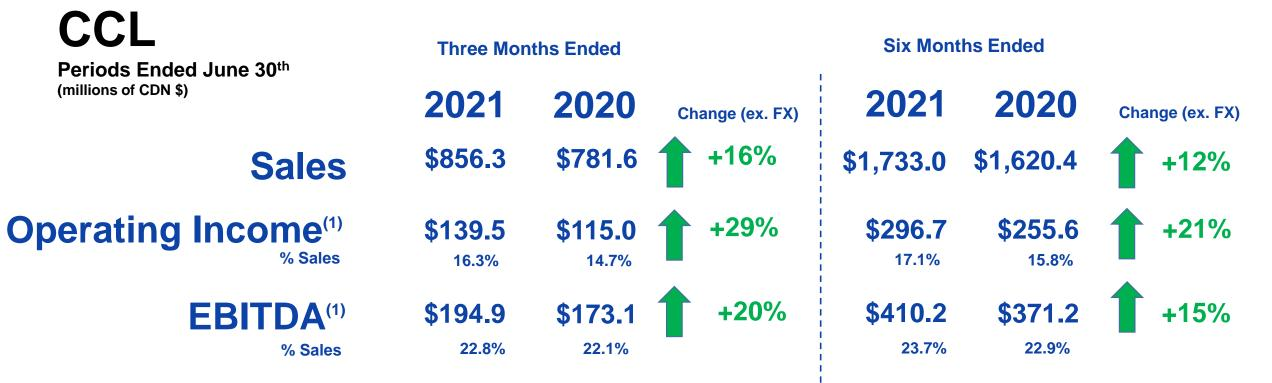
0.5

-

Corporate

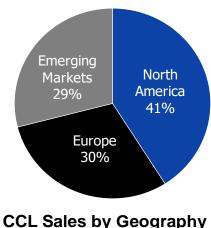
\$340 million planned for 2021





- 14.4% organic sales growth; 1.9% acquisition growth; 6.7% negative FX: mainly weaker US\$
- Regional organic sales growth: North America up high teens, Europe & Asia Pacific up low double digit, Latin America up high single digit

 Strong sales gains at HPC, Food & Beverage & CCL Design; flat/slightly down at Healthcare & Specialty and CCL Secure. Profits up in all sectors except H&S (pandemic tailwind Q220)



Joint Ventures Periods Ended June 30 <sup>th</sup>	Three Mont	hs Ended	Six Months Ended		
Results at 100% (millions of CDN \$)	2021	2020	2021	2020	
Sales	\$33.6	\$32.7	\$67.2	\$66.6	
Net Income	\$4.1	\$3.6	\$7.9	\$6.1	
EBITDA <sup>(1)</sup> % Sales	<b>\$7.5</b> 22.3%	<b>\$7.3</b> 22.3%	<b>\$14.9</b> 22.2%	<b>\$13.1</b> 19.7%	
Label ventures equity share*	\$2.1	\$1.7	\$4.0	\$3.3	
Rheinfelden equity share*	\$ -	\$ -	\$ -	\$(0.3)	

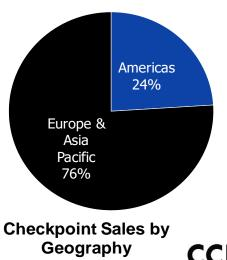
- Strong gains in Russia & Middle East despite FX
- Rheinfelden fully consolidated from 2020 second quarter







- Merchandise Availability ("MAS") sales & profitability recovered very strongly in all regions as retailers re-opened
- Apparel Label ("ALS") sales & profitability up very significantly aided by strong RFID growth
- Record Q2 profitability for Checkpoint, above both Q219 and previous Q218 high watermark









• Polish plant Ecofloat investment planned for H221




Innovia Sales by Geography

## **Outlook Commentary**

- Record Q3 2020 earnings up 18% on a normal comparative period in 2019 presents a high bar at today's FX rates
- Avery will improve over H120, delta depends on back-to-school
- Checkpoint progress expected to continue at a more modest pace, RFID still a source of strength, supply chain issues in apparel due to rising Covid restrictions in Asia a doubt
- CCL Design expecting strong H221 on continuing automotive recovery and new business wins in electronics
- Food & Beverage and HPC expected to be solid, Healthcare & Specialty comps remain difficult for H221
- CCL Secure faces an extremely elevated Q3 hurdle on high margin, windfall orders in 2020 from cash shortages, comps return to normal in Q4
- Innovia has to navigate resin volatility and EcoFloat transition in Poland, no more easy comps









## **Appendix: Definitions**

<sup>(1)</sup> Non-IFRS measure; see MD&A dated June 30, 2021 for definition.

<sup>(2)</sup> Free Cash Flow from Operations (non-IFRS measure) = cash from operating activities less capital expenditures, net of proceeds from sale of property, plant and equipment.



## **Appendix: Segment Reporting**

<u>CCL Segment ("CCL")</u> CCL is a converter of pressure sensitive and specialty extruded film materials for a wide range of decorative, instructional, functional and security applications for government institutions and large global customers in the consumer packaging, healthcare & chemicals, consumer electronic device and automotive markets. Extruded & laminated plastic tubes, aluminum aerosols & specialty bottles, folded instructional leaflets, precision decorated & die cut components, electronic displays, polymer banknote substrate and other complementary products and services are sold in parallel to specific end-use markets.

Avery Segment ("Avery") Avery is a supplier of labels, specialty converted media and software solutions to enable short-run digital printing in businesses and homes alongside complementary office products sold through distributors and mass market retailers. The products are split into three primary lines: (1) Printable Media, including address labels, shipping labels, marketing and product identification labels, business cards, and name badges supported by customized software solutions; (2) Organizational Products Group, including binders, sheet protectors, indexes & dividers and writing instruments; (3) Direct-to-Consumer digitally imaged media including labels, business cards, name badges, event badges, wristbands and family-oriented identification labels supported by unique web-enabled e-commerce URLs.

<u>Checkpoint Segment ("Checkpoint")</u> Checkpoint is a manufacturer of technology-driven loss-prevention, inventory-management and labeling solutions, including radio frequency and radio frequency identification ("RFID") solutions, to the retail and apparel industry. The Segment has three primary product lines: Merchandise Availability Solutions ("MAS"), Apparel Labeling Solutions ("ALS") and "Meto". The MAS line focuses on electronic-article-surveillance ("EAS") systems; hardware, software, labels and tags for loss prevention and inventory control systems including RFID solutions. ALS products are apparel labels and tags, some of which are RFID capable. Meto supplies hand-held pricing tools and labels and promotional in-store displays.

Innovia Segment ("Innovia") Innovia supplies specialty, high-performance, multi-layer, surface engineered biaxially oriented polypropylene ("BOPP") films from facilities in Australia, Belgium, Mexico, Poland and the United Kingdom to customers in the pressure sensitive label materials, flexible packaging and consumer packaged goods industries worldwide. Additionally a small percentage of the total volume is sold internally to CCL Secure while two smaller non-BOPP facilities, in Germany and U.S., produce almost their entire output for CCL Label.